National Archives and Records Administration

January 2014 OMB Scorecard on Sustainability/Energy



Scope 1&2 GHG Emission Reduction Target

For Scope 1&2 GHG Reduction Target of 9.8% by 2020: 17.7% reduction in 2013and on track



Scope 3 GHG Emission Reduction Target

For Scope 3 GHG Reduction Target of 10% by 2020: 11.1% reduction in 2013 and on track



Reduction in Energy Intensity

Reduction in energy intensity in goal-subject facilities compared with 2003: 29.1% and on track for 30% by 2015



Use of Renewable Energy

Use of renewable energy as a percent of facility electricity use: Total of 8.16% from renewable electricity sources including at least 3.75% from new sources (thermal, mechanical, or electric)



Reduction in Potable Water Intensity

Reduction in potable water intensity compared with 2007: 19.6% and on track for 26% in 2020



Reduction in Fleet Petroleum Use

Reduction in fleet petroleum use compared to 2005: 8.3% and not on track



Green Buildings

Sustainable green buildings: 8.00% of buildings sustainable



Score: GREEN

Score: GREEN

Score: GREEN

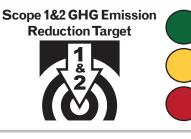
Score: GREEN

Score: GREEN



Standards for Success — Red Standard, Yellow Standard, Green Standard

achieve its 2020 target.







YELLOW: Achieved at least half of its 2013 Sustainability Plan proposed target for GHG Scopes 1&2.

GREEN: Achieved its 2013 Sustainability Plan proposed reduction for GHG Scopes 1&2 and is on track to

RED: Did not achieve at least half of its 2013 Sustainability Plan proposed target for GHG Scopes 1&2 or did not provide trajectory for 2020.

GREEN: Achieved its 2013 Sustainability Plan proposed reduction for GHG Scope 3 and is on track to achieve its 2020 target.

YELLOW: Achieved at least half of its 2013 Sustainability Plan proposed target for GHG Scope 3.



RED: Did not achieve at least half of its 2013 Sustainability Plan proposed target for GHG Scope 3 or did not provide trajectory for FY 2020.

Reduction in Energy Intensity






GREEN: Reduced energy intensity (Btu/GSF*) in EISA goal-subject facilities by at least 24 percent compared with 2003 and is on track for 30 percent reduction by 2015.

YELLOW: Reduced energy intensity (Btu/GSF) in EISA goal-subject facilities by at least 21 percent compared with 2003.

RED: Did not reduce energy intensity (Btu/GSF) in EISA goal-subject facilities by at least 21 percent compared with 2003.





GREEN: Uses at least 7.5 percent electricity from renewable sources as a percentage of facility electricity use & at least 3.75 percent of facility electricity use comes from new sources (post-1999). (Thermal and mechanical renewable can be included in the 3.75 percent new requirement, but not the 7.5 percent goal; i.e., an agency meets all new sources requirement with thermal or mechanical energy (3.75 percent) but would still need an additional 7.5 percent from renewable electricity sources.)

YELLOW: Uses at least 7.5 percent renewable energy from electric, thermal or mechanical sources to power facilities and equipment; but less than half was obtained from new sources (post-1999) or part of the requirement was met with thermal and mechanical renewable energy.

RED: Did not use at least 7.5 percent renewable energy from electric, thermal or mechanical sources to power facilities and equipment.

GREEN: Reduced water intensity by at least 12 percent from final approved 2007 baseline and is on track for 26

YELLOW: Reduced water intensity by at least 10 percent from final approved 2007 baseline.


RED: Did not reduce water intensity by at least 10 percent from final approved 2007 baseline.

Reduction in Potable Water Intensity



Reduction in Fleet Petroleum Use





GREEN: Achieved a 16 percent reduction in petroleum use in its entire vehicle fleet compared to 2005 and is on track for 20 percent reduction by 2015.

YELLOW: Achieved at least 14 percent reduction in petroleum use in the entire vehicle fleet compared to 2005.

RED: Did not achieve at least 14 percent reduction in petroleum use in its entire vehicle fleet since 2005.



GREEN: Demonstrates implementation of Guiding Principles for Federal Leadership in High Performance and Sustainable Buildings (GP) for new, existing and leased buildings; and is on track to meet 15% goal by 2015 by reporting that at least 11% of buildings >5,000 GSF meet GP as reported in the Federal Real Property Profile (FRPP).

YELLOW: Incorporates Guiding Principles into all new design contracts for construction, major renovations and leases and at least 11 percent of GSF of its building inventory over 5,000 GSF meets GP as reported in FRPP.

RED: Cannot demonstrate compliance with GP on new construction, major renovations, or leases; and/or less than 11 percent of building inventory, either by number of buildings or GSF, over 5,000 GSF meets GP as reported in FRPP.

*GSF = Gross Square Footage

percent reduction by 2020.